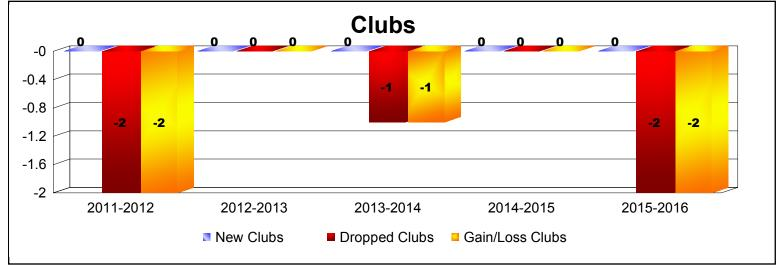
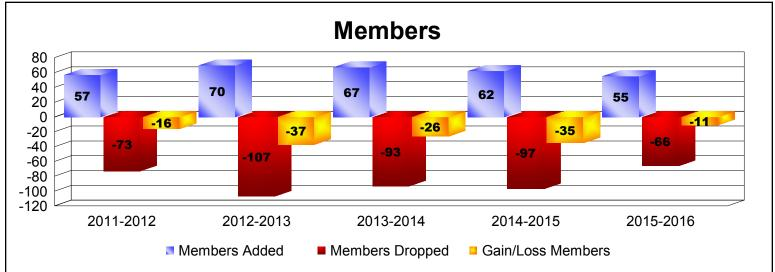
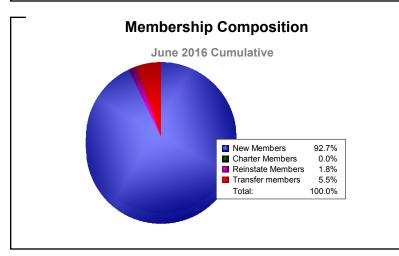
District 101 U

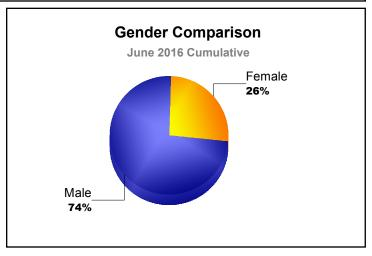
As of June 2016 Cumulative

Year	New Clubs	Dropped Clubs	Gain/ Loss Clubs	New Members	Charter Members	Reinstate Members	Transfer Members	Total Member Added	Total Members Dropped	Gain/ Loss Members
2011-2012	0	-2	-2	52	0	1	4	57	-73	-16
2012-2013	0	0	0	67	0	1	2	70	-107	-37
2013-2014	0	-1	-1	59	0	2	6	67	-93	-26
2014-2015	0	0	0	48	0	1	13	62	-97	-35
2015-2016	0	-2	-2	51	0	1	3	55	-66	-11
Average	0	-1	-1	55	0	1	6	62	-87	-25









MBR0065 Page 1 of 1 9/15/2016 10:46:50AM